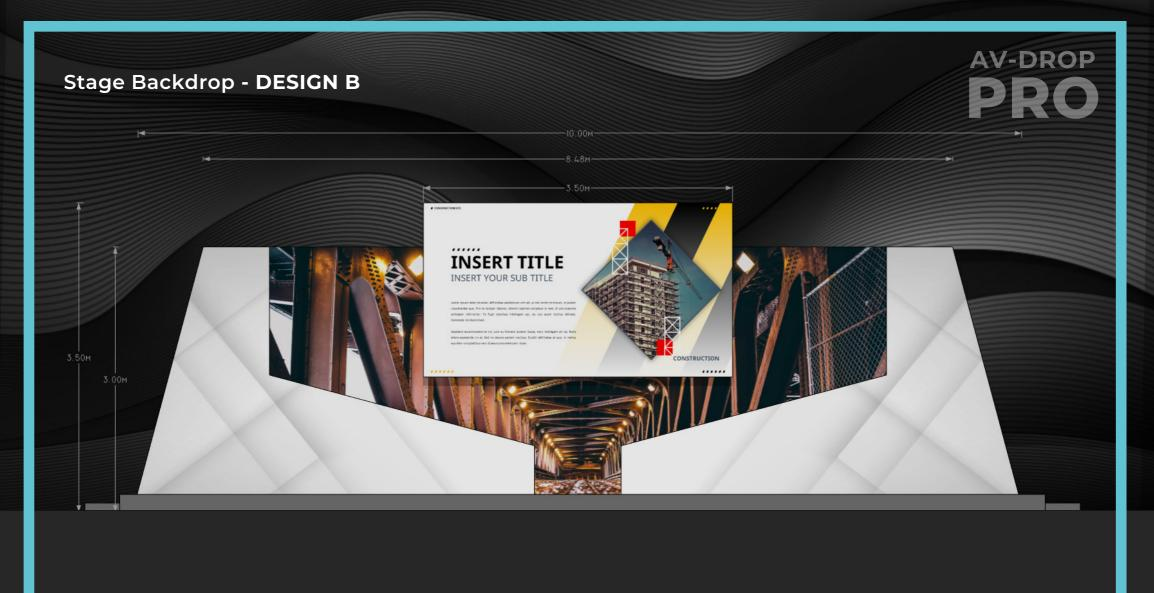


DESIGN A:

Backdrop with double depth, two simetric sides with cuverd edges and a front proyection screen placed in the center.

Backdrop Dimensions: 10M width x 3M - 3,5M high Screen size: 3,5M width x 1,97M high





DESIGN B:

Backdrop with double depth, simetric angled sides and a front proyection screen placed in the center.

Backdrop Dimensions: 10M width x 3,5M high Screen size: 3,5M width x 1,97M high






DESIGN C:

Backdrop with double depth, two equal sides with angled edges and a front proyection screen placed in the center.

Backdrop Dimensions: 10M width x 3M - 3,5M high Screen size: 3,5M width x 1,97M high



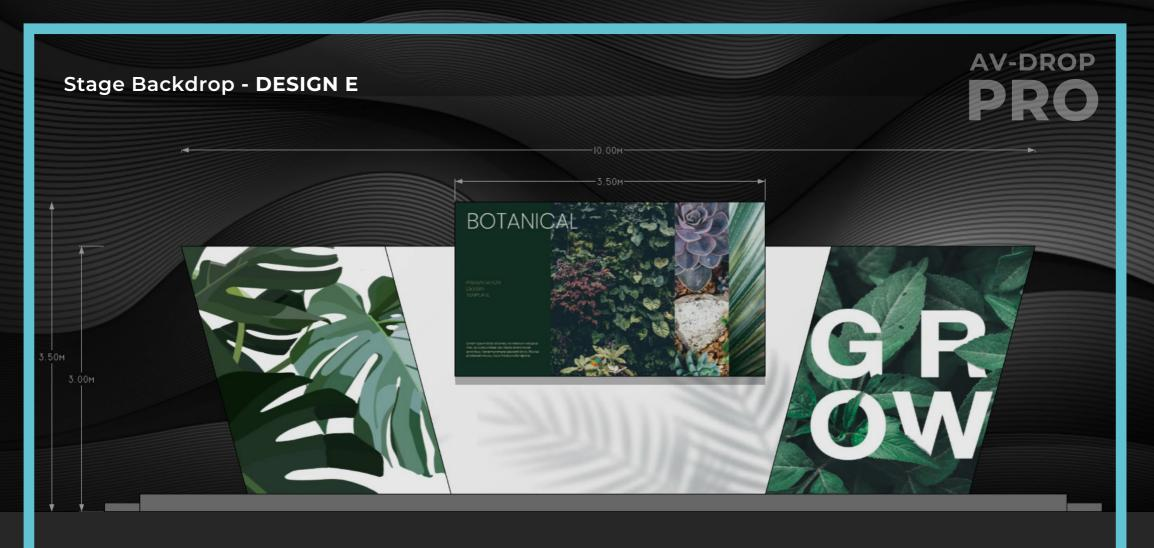


DESIGN D:

Backdrop with double depth, simetric sides with curved edges, angle shape in the middle and a front proyection screen placed in the center.

Backdrop Dimensions: 10M width x 3,5M high Screen size: 3,5M width x 1,97M high





DESIGN E:

Backdrop with double depth, simetric sides with angled edges and a front proyection screen placed in the center.

Backdrop Dimensions: 10M width x 3,5M high Screen size: 3,5M width x 1,97M high

